# ANNEX to Oxfordshire JSNA 2018 Health Inequalities Basket of Indicators

March 2018

### Oxfordshire Health Inequalities Basket of Indicators

This pack provides a set of indicators for Oxfordshire showing differences at a small area level – ward, middle layer super output area or (if no small area data is available) at district level

### **Ward Level**

- Life expectancy at birth (males)
- Life expectancy at birth (females)
- % Children Under 16 yrs living in poverty
- Income deprivation (%)
- Fuel poverty households %
- % good development at 5 years
- Injuries 0-4 yrs hosp admission (crude rate)
- Emergency admissions 0-4 yrs (crude rate)
- % Reception year children who are obese
- % Year 6 children who are obese
- Admission for injuries Under 15 yrs
- Admission for injuries 15-24 yrs
- Hospital stays for self-harm (SAR)
- Emergency Hospital admissions COPD
- Emergency Hospital admissions CHD
- Emergency Hospital admissions Stroke
- Hospital stays for alcohol-harm (SAR)
- Cancer mortality under 75 years
- Mortality under 75 from coronary heart disease
- Mortality from respiratory diseases (all ages)
- Mortality from stroke (all ages)

### MSOA level

- Healthy life expectancy at birth (Female)
- Healthy life expectancy at birth (Male)
- Disability free life expectancy (Male)
- Disability free life expectancy (Female)
- Unemployment % (ONS-model based)

### **District level**

- Low birthweight of term babies
- Infant mortality
- Tooth decay in children aged 5
- Statutory homelessness eligible homeless people not in priority need
- Households accepted as homeless
- Households in temporary accommodation
- Smoking prevalence (adults)
- Smoking prevalence among routine and manual workers (adults)
- Incidence of TB
- Suicide rate

### Tartan rug

Showing wards that are worse than average on two or more indicators

Wards that are significantly worse than Oxfordshire OR than England average																								
Wards	hat are significantly worse	than C	Oxford	dshire C	OR tha	n Engl	land av	verage																
		Life expectancy at birth (males)	Life expectancy at birth (females)	% Children Under 16 yrs living in poverty	Income deprivation (%)	Fuel poverty households %	% good development at 5 years	Injuries 0-4 yrs hosp admission (crude rate )	Emergency admissions 0-4 yrs (crude rate)	% Reception year children who are obese	% Year 6 children who are obese	Admission for injuries Under 15 yrs	Admission for injuries 15-24 yrs	Hospital stays for self-harm (SAR)	Emergency Hospital admissions COPD	Emergency Hospital admissions CHD	Emergency Hospital admissions Stroke	Hospital stays for alcohol-harm (SAR	Cancer mortality under 75 years	Mortality under 75 from coronary heart disease	Mortality from respiratory diseases (all ages)	Mortality from stroke (all ages)	GP practices serving high wards (i.e. those with most patients resident in those wards)	Practice IMD
	Oxfordshire average	80.9	84.1	11.8	8.0	9.1	60.3	132.0	122.8	6.9	16.3	107.5	143.9	96.8	66.9	78.0	85.2	85.9	88.4	68.9	85.8	94.9		
HERWELL	Banbury Grimsbury & Hightown																						West Bar, Horsefair and Woodlands	16.4, 15.2, 17.0
	Banbury Hardwick																						West Bar, Horsefair and Hightown	16.4, 15.2, , 12.3
	Banbury Ruscote																						West Bar and Horsefair	16.4, 15.2
	Banbury Cross & Neithrop																						West Bar and Horsefair	16.4, 15.2
	Bicester North and Caversfield																						Alchester, Montgomery, Bicester HC	9.0, 11.8, 11.8
	Launton & Otmoor																						Islip Surgery	11.1
OXFORD	Barton and Sandhills																						Bury Knowle and Manor Surgery	16.2, 14.7
	Blackbird Leys																						Levs HC	33.2
	Carfax																						19 Beaumont St. and Jericho HC	15.0, 15.0
	Churchill															1							St Bartholomew's and Manor Surgery	16.4, 14.7
	Cowley																						Donnington MC and Temple Cowley	22.4, 21.5
	Cowley Marsh																						St Bartholomew, Bartlemas, TempleCowley & Cowley Rd	16.4, 21.0, 20.9
	Headington																						Manor Surgery and Bury Knowle	14.7, 16.2
	Hinksey Park			_																			South Oxfordshire HC	16.8
	Iffley Fields																						Donnington MC and St Bartholomew's	16.4
	Littlemore																						Donnington MC and Temple Cowley	21.5
	Lye Valley					_																	Hollow Way, Bury Knowle and St Bartholomew's	19.8, 16.2, 16.4
	Northfield Brook																						Leys HC	33.2
	Rose Hill and Iffley																						Donnington MC	22.4
	St Mary's																						St Bartholomew's	16.4
- A	Quarry & Risinghurst																						Bury Knowle and Manor Surgery	16.2, 14.7
	Berinsfield																						Berinsfield HC	16.2, 14.7
SOTUH OXFORD- SHIRE	Didcot West						<del>                                     </del>	<b>-</b>							_	+				<del>                                     </del>		_	Didcot HC and Woodlands MC	12.0, 11.2
	Sandford & The Whittenhams						_	<b>-</b>							_	+				<del>                                     </del>			Clifton Hampden	10.4
VALE OF WHITE CHORSE	Abingdon Caldecott																						Malthouse and Abingdon	10.1, 9.9
	Abingdon Fitzharris					<u> </u>										1							Malthouse, Marcham Rd and Abingdon	10.1, 9.9
	Faringdon																						White Horse Practice	9.5
-	Alvescot & Filkins																						Burford Surgery and one outside Oxfordshire CCG	9.2
WEST OXFORDSH	Ascott & Shipton			+	-			<del>                                     </del>								+				<del>                                     </del>	$\vdash$		Wychwood Surgery	7.1
	Burford			+				-								-				-	$\vdash$			9.2
	Brize Norton & Shilton			1																	$\vdash$		Burford Surgery Burford, Broadshires and Bampton	9.2. 7.9. 7.4
	Carterton North East			1																	$\vdash$		Broadshires HC	7.9
	Chadlington & Churchill				-			<del>                                     </del>								+				<del>                                     </del>	$\vdash$		Chipping Norton	10.5
	Chipping Norton			-				-								-				-				10.5
	Kingham, Rollright and Enstone				-			-								+				-			Chipping Norton	10.5
	Witney Central			-				-								-				-	$\vdash$		Chipping Norton Windrush HC and Nuffield HC	9.9, 10.0
	Witney South	-				-	_									+				-				
	writiney South			4			Ь													Ь	oxdot		Windrush and Nuffield HC	9.9, 10.0

Wards included in the tartan rug are worse than average on two or more indicators.

Data shown at ward level are for ward boundaries in place in 2016. Data shown for wards in the worst quintile (i.e. the highest) in Oxfordshire for each indicator separately.

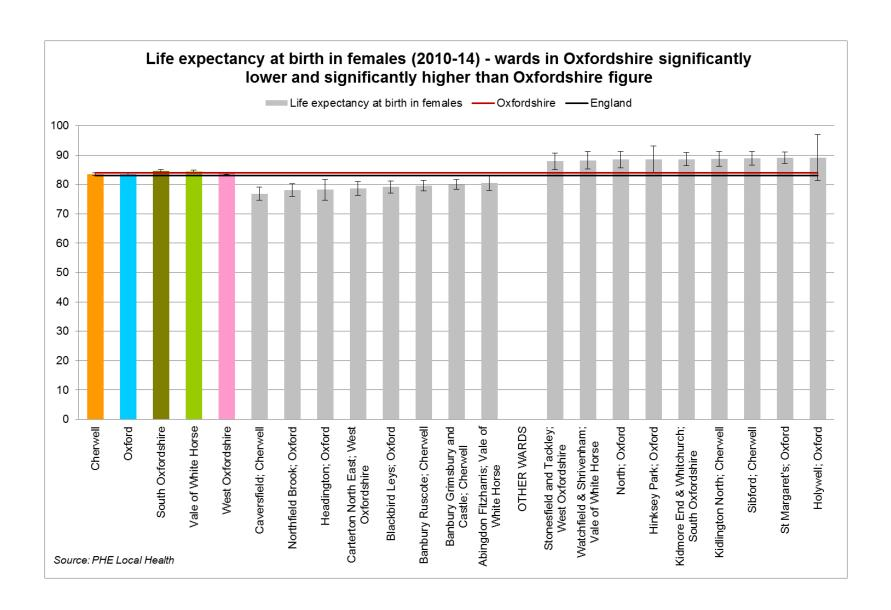
Indicators not updated this year are for ward boundaries in place 2015, and may be different from 2016 boundaries. These indicators are shown in pink.

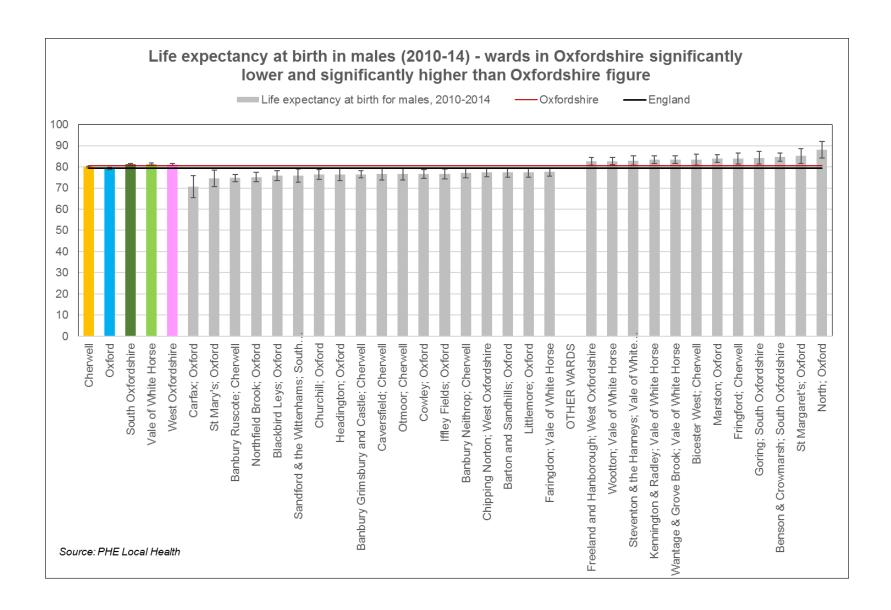
Income deprivation (%) is a good measure of Deprivation at ward level.

Where possible Oxfordshire figure is based on the same data used at ward level.

# Inequalities

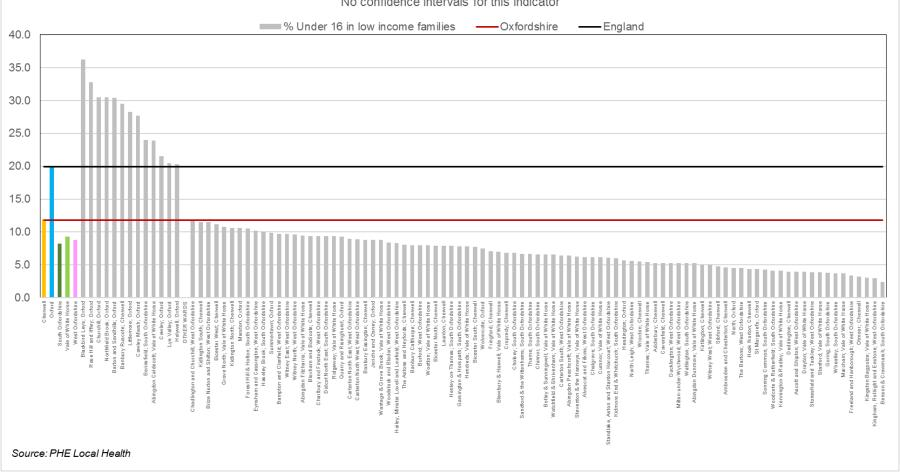
# Ward level indicators

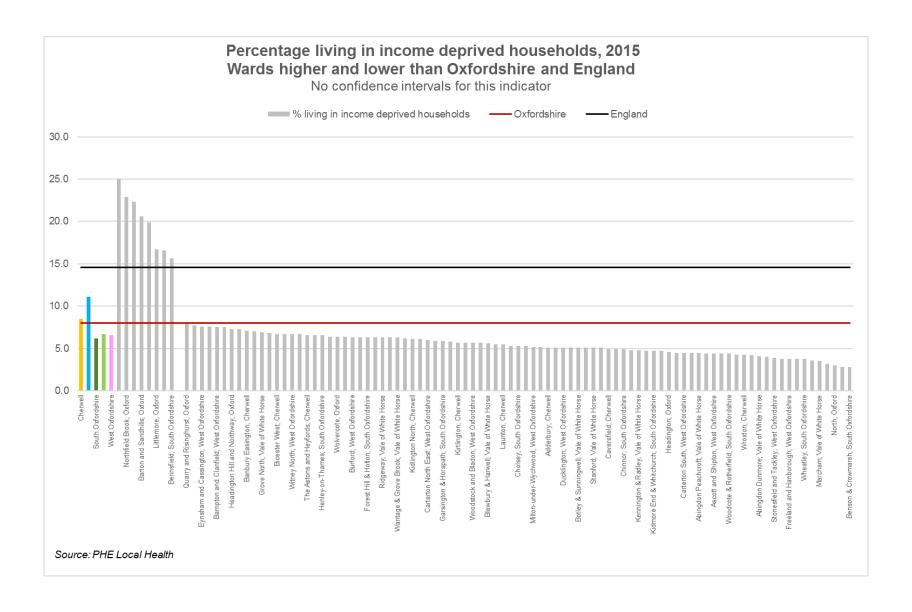


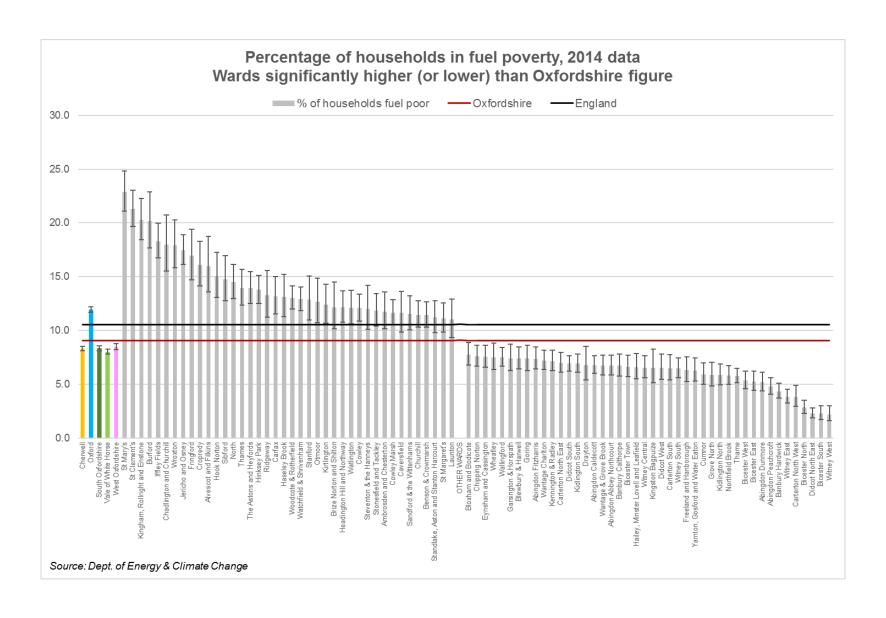


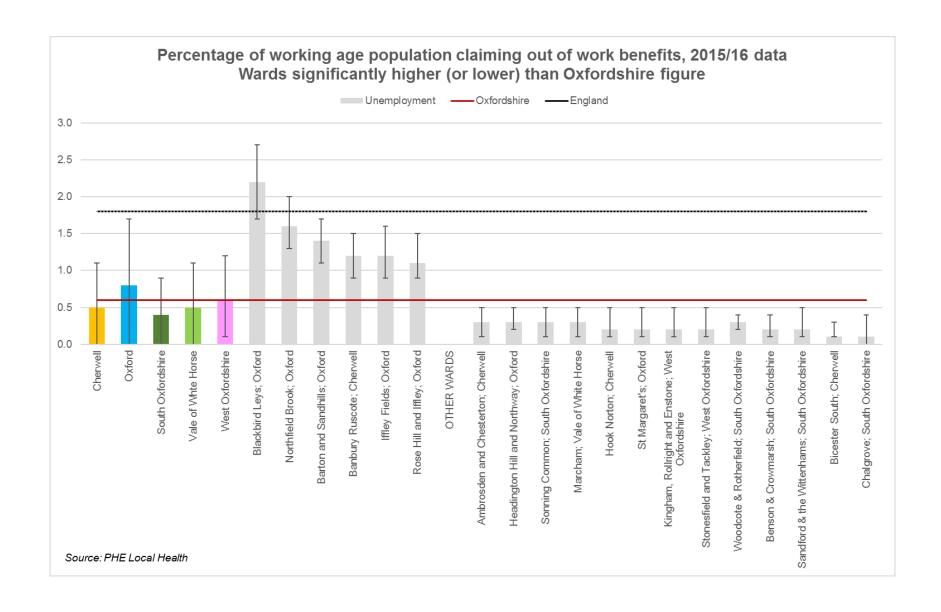


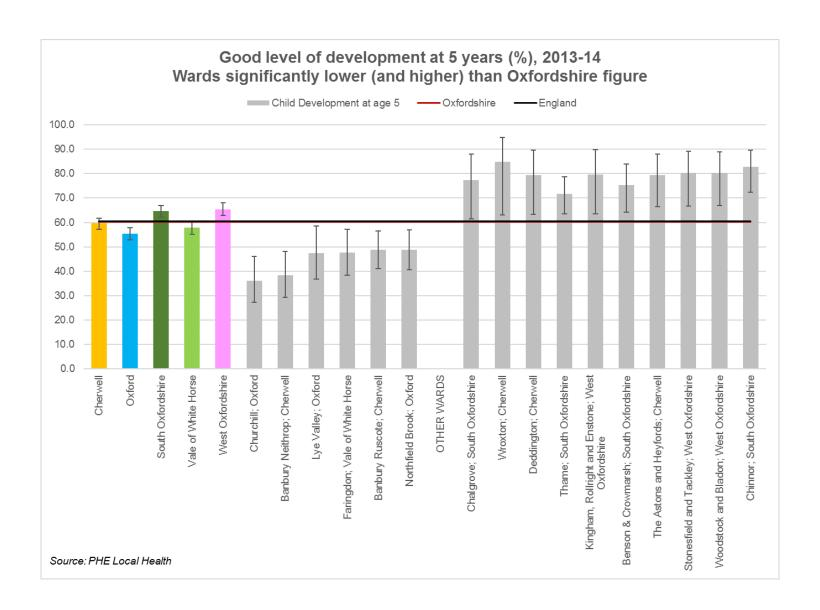
No confidence intervals for this indicator

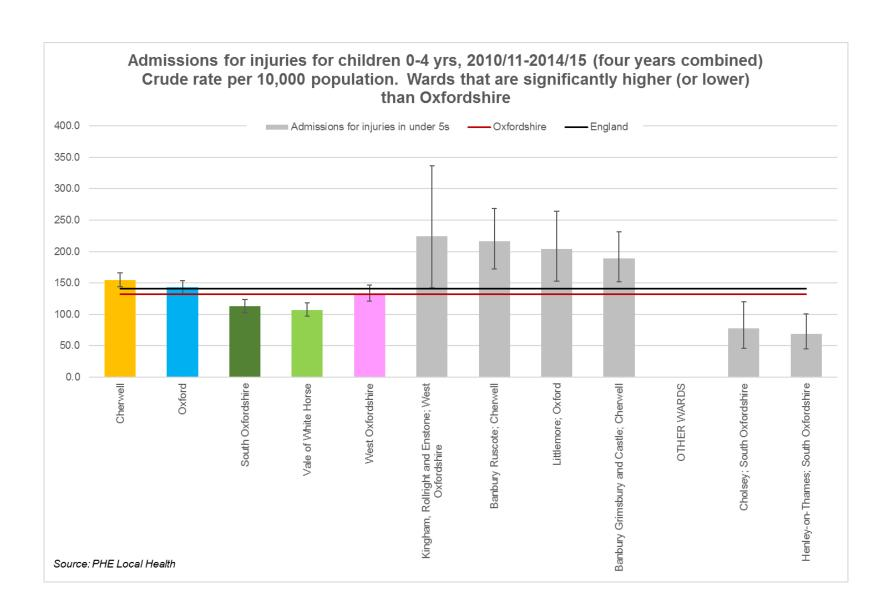


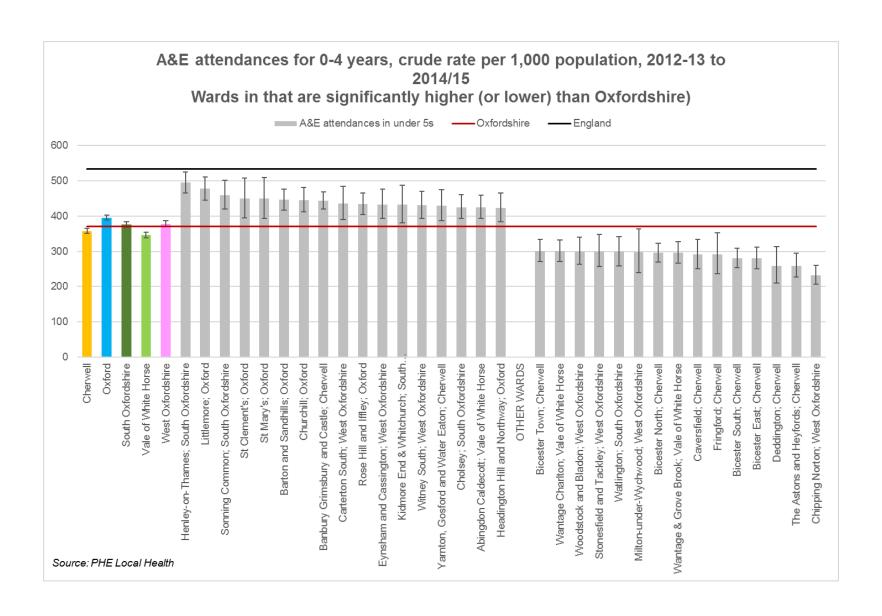


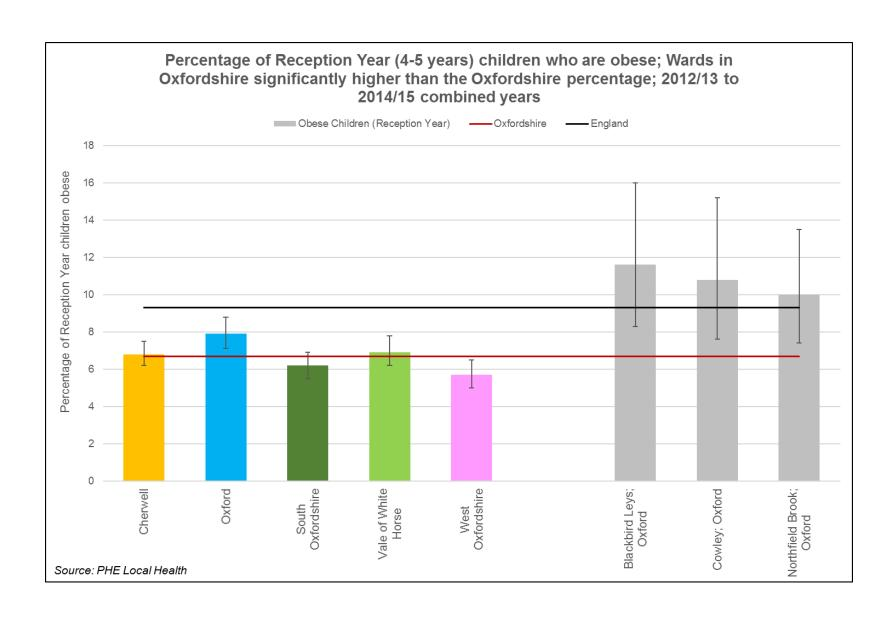


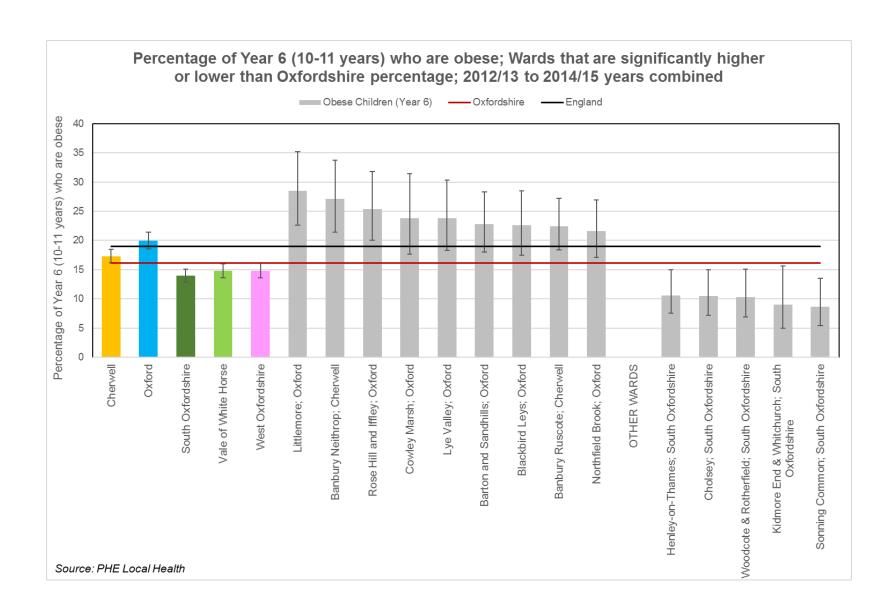


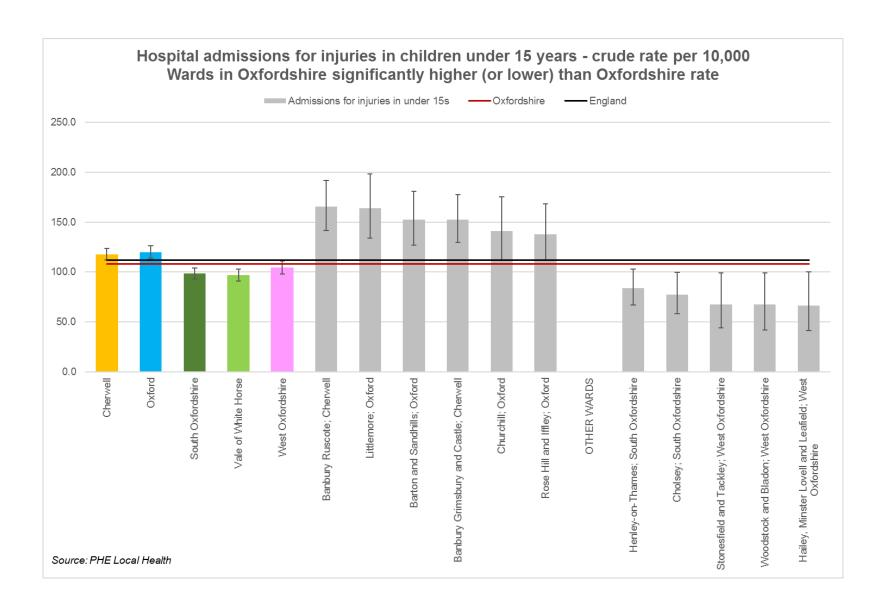


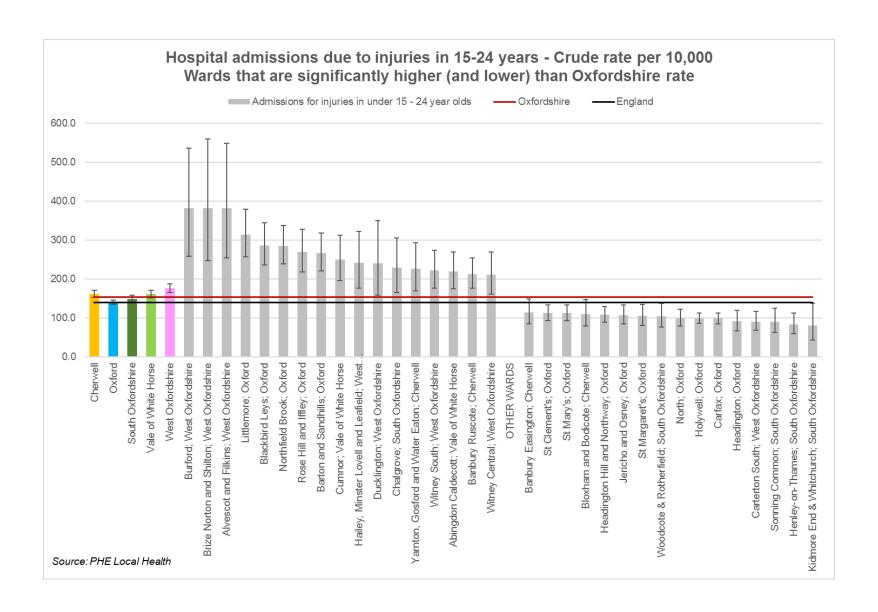


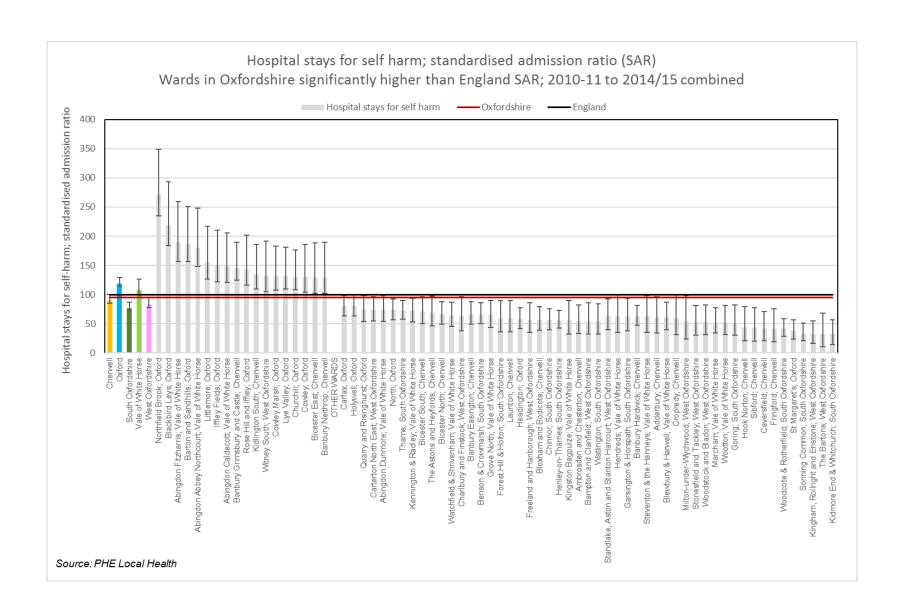


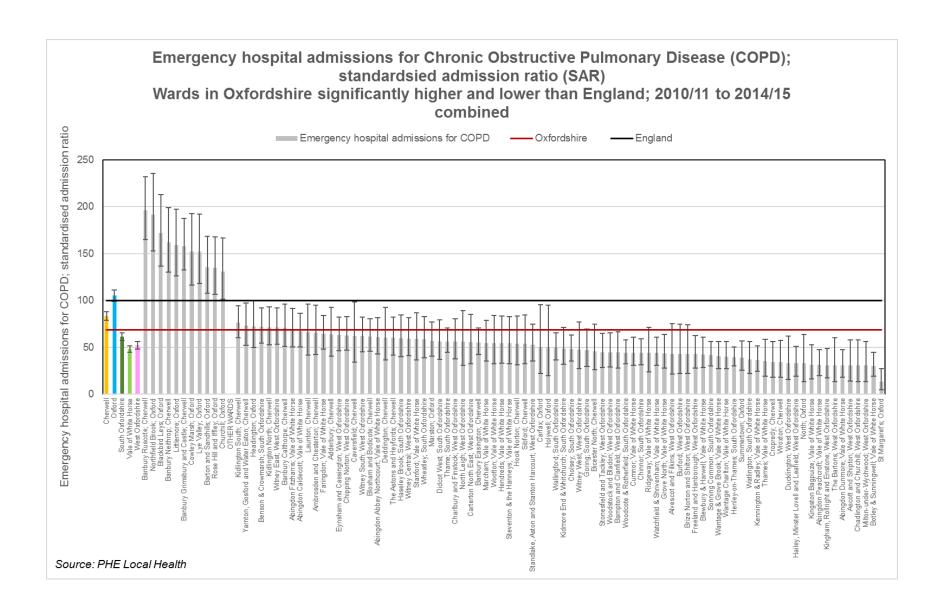


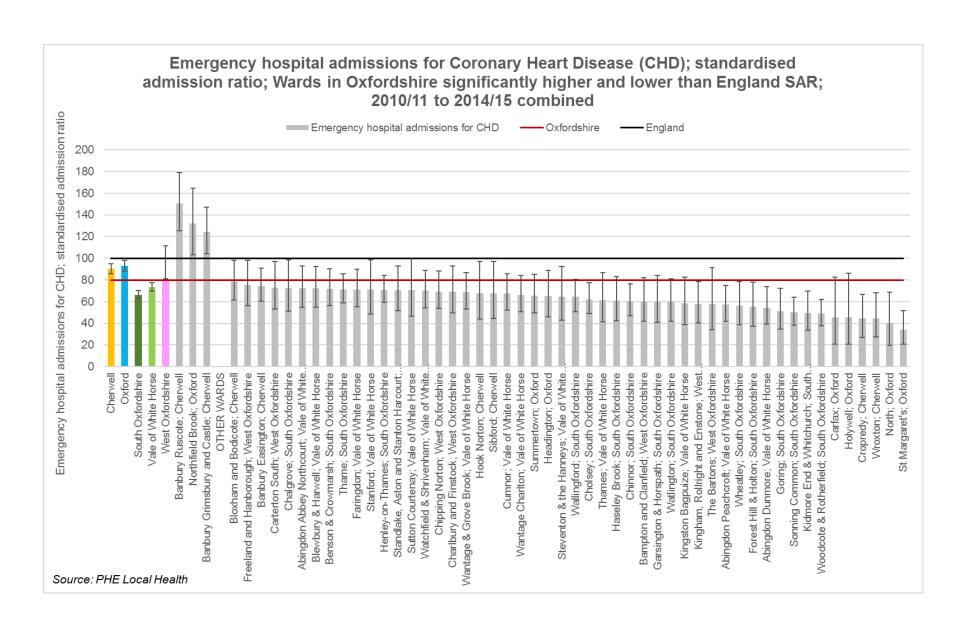


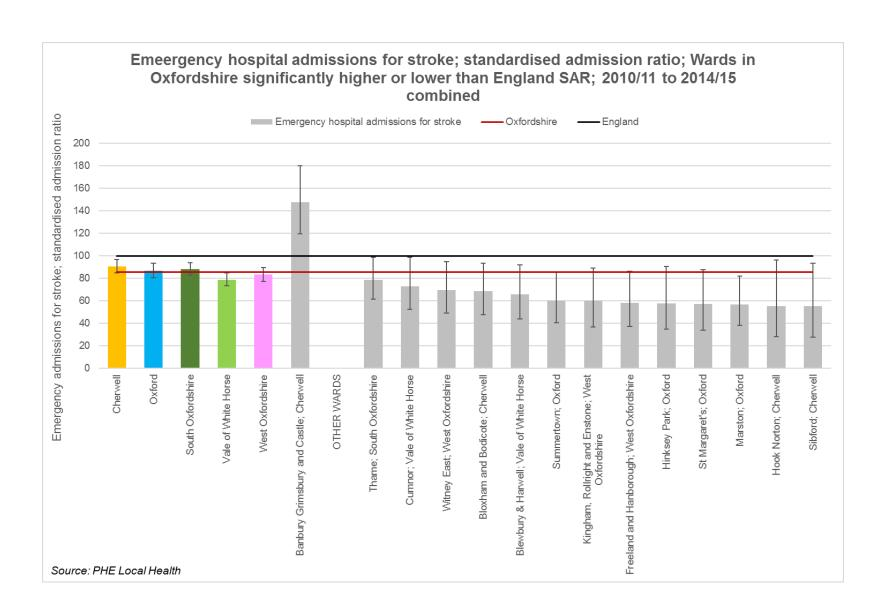


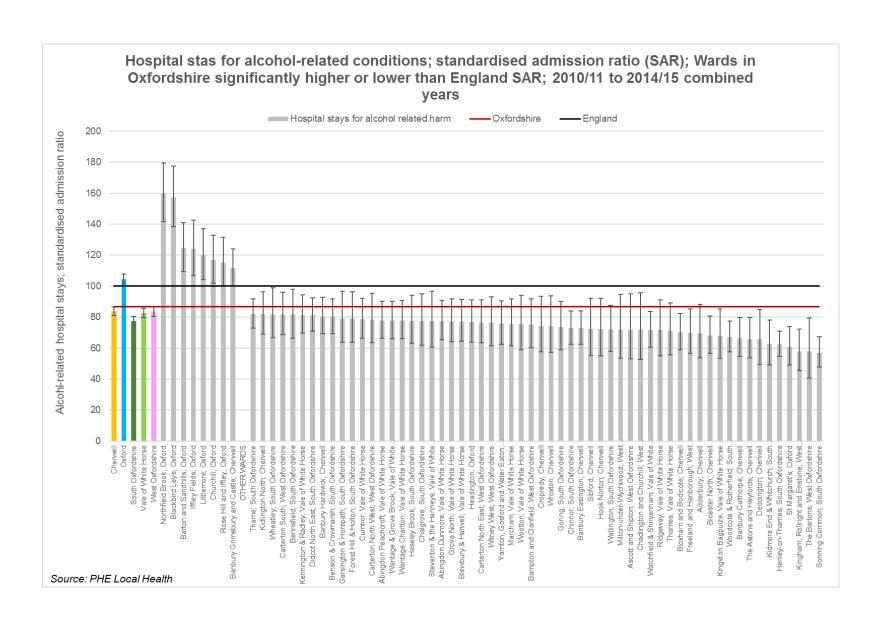


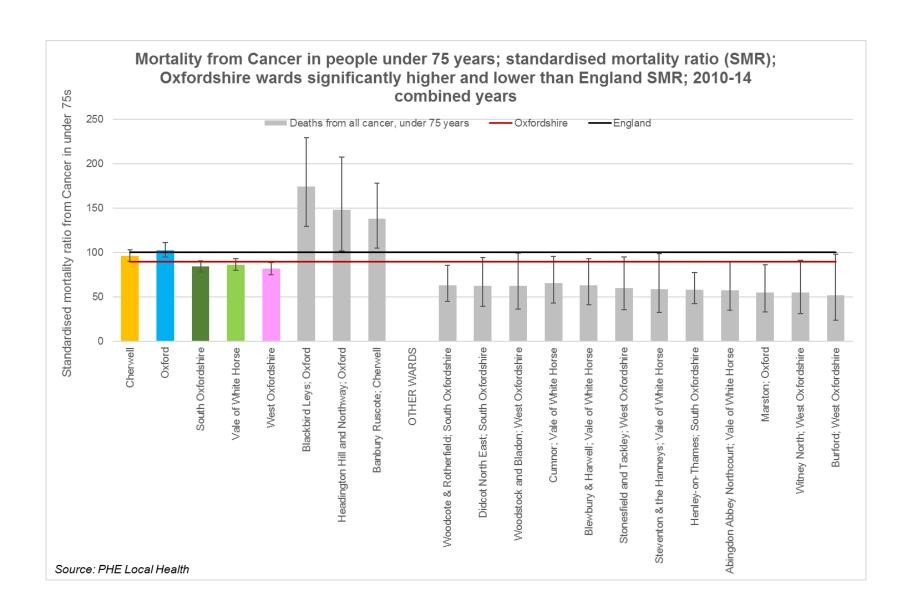


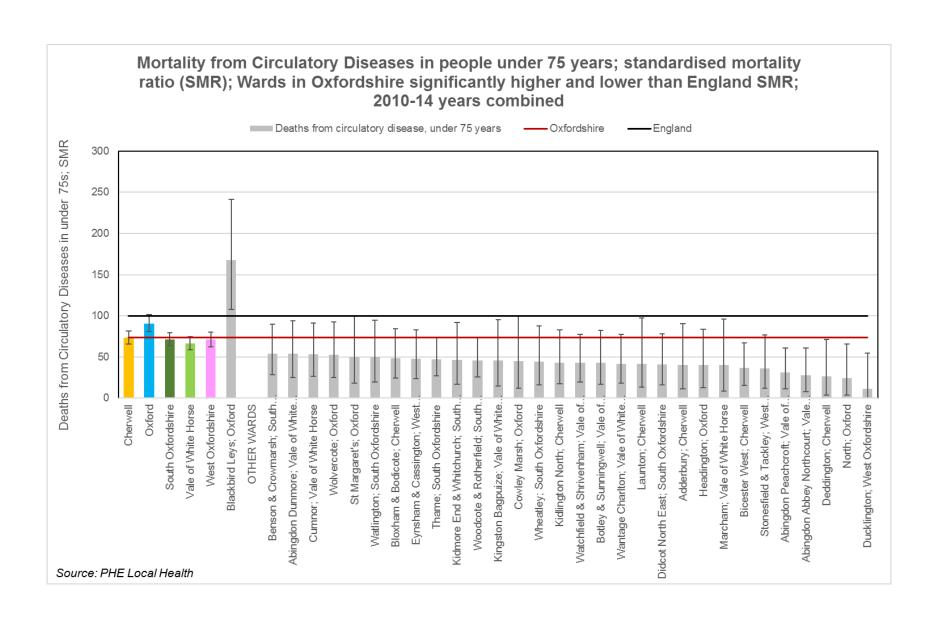


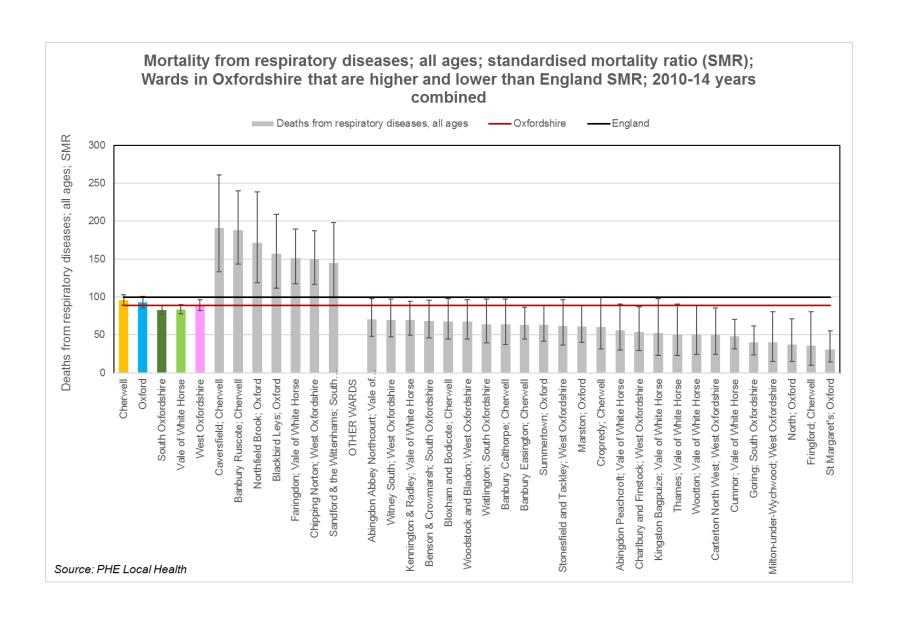


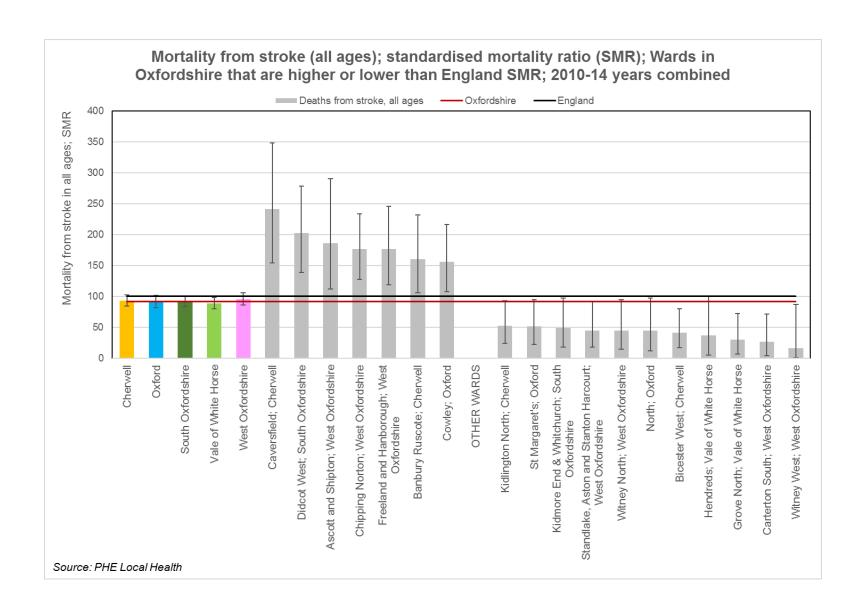






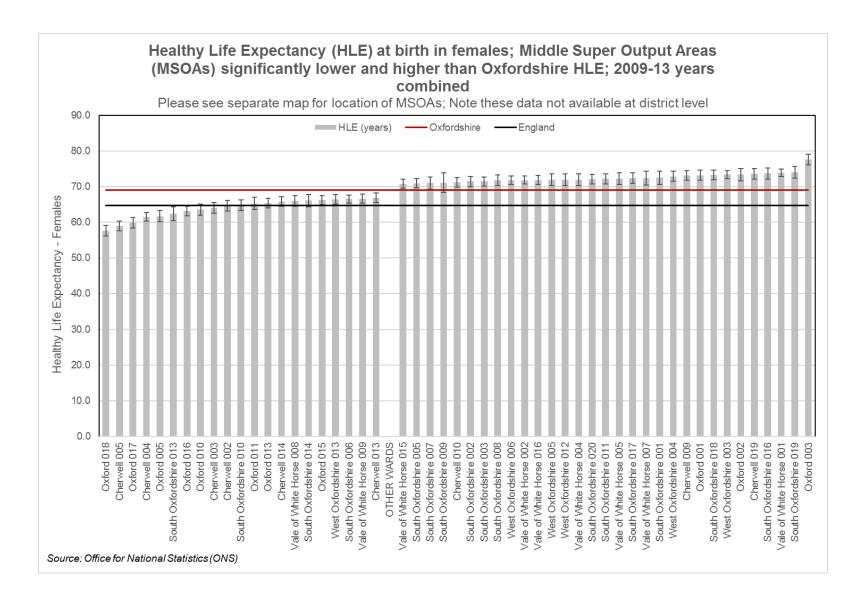


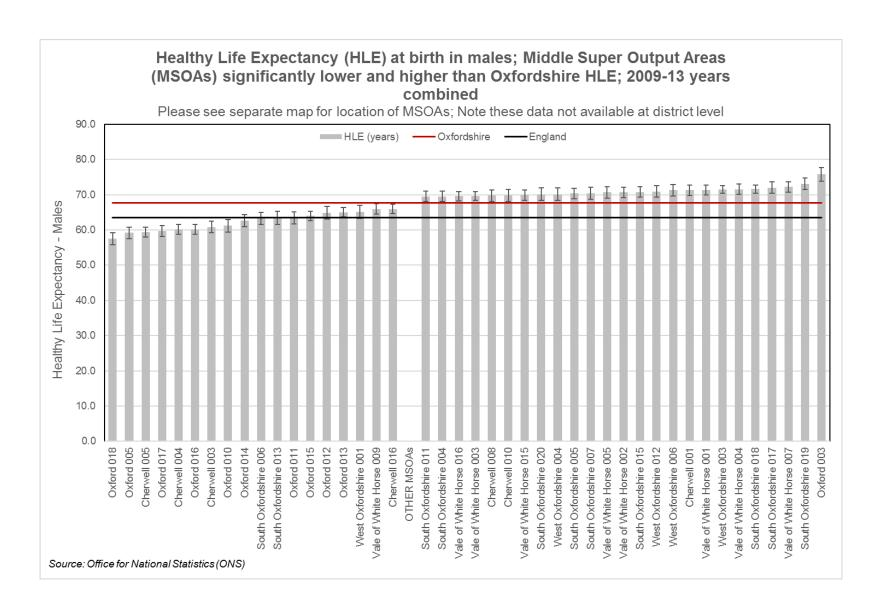




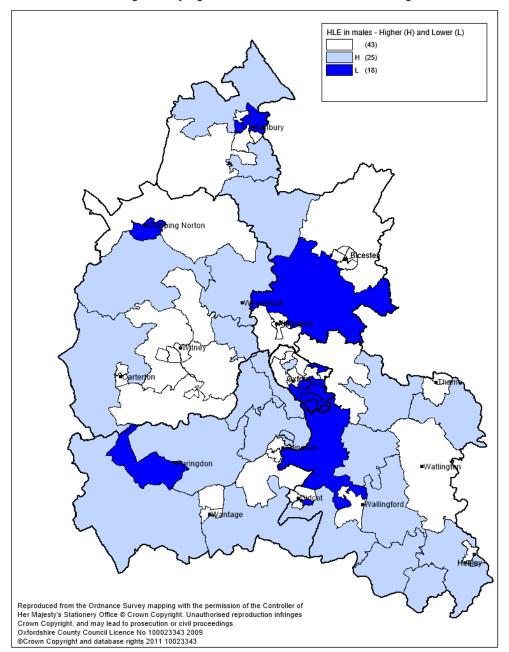
# Inequalities

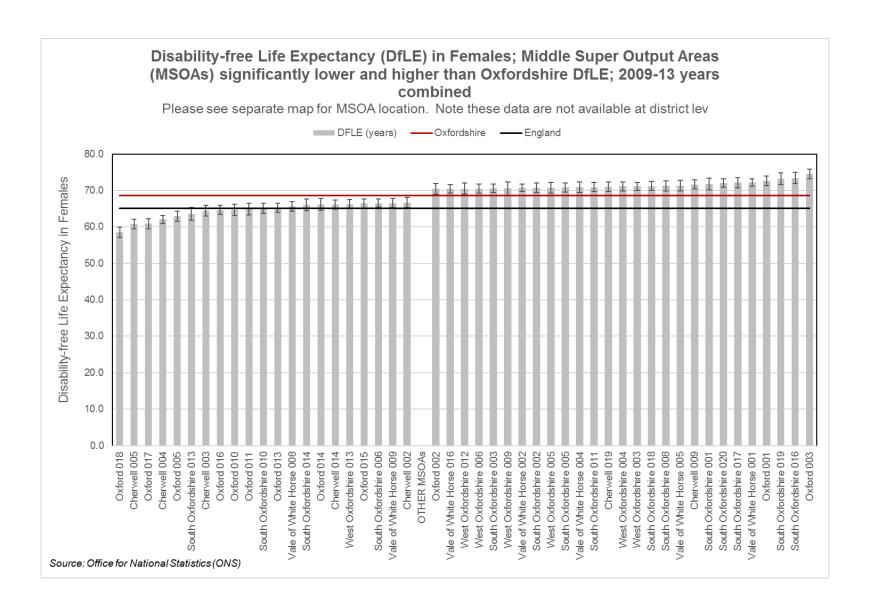
# MSOA level indicators



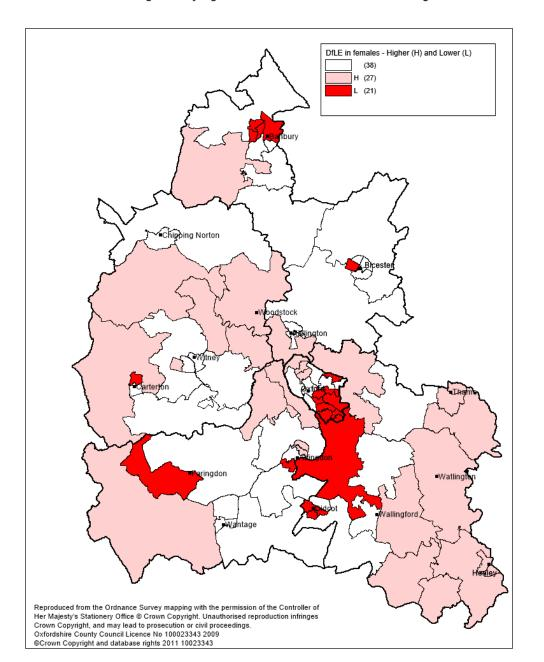


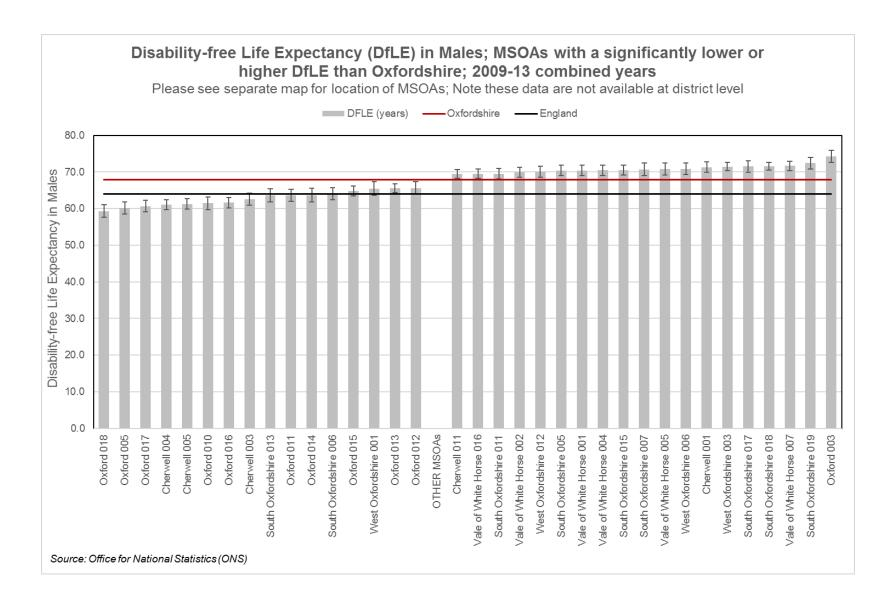
#### Healthy Life Expectancy (HLE) in males Middle Super Output Areas (MSOAs) highlighted with significantly higher or lower HLE than Oxfordshire average



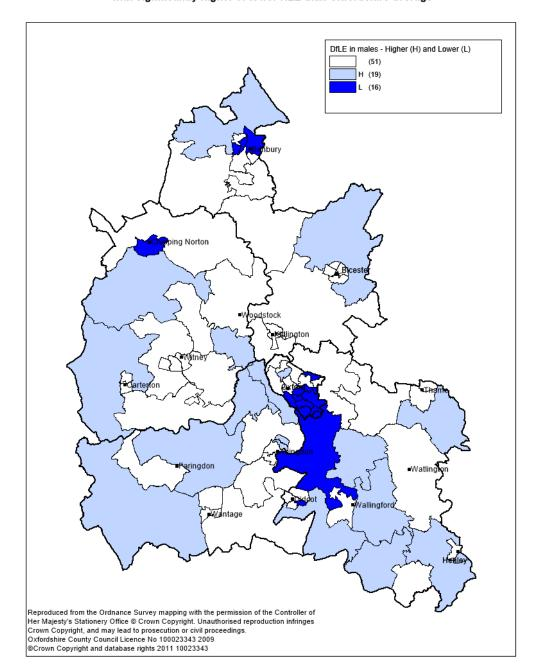


#### Disability-free Life Expectancy (DfLE) in females Middle Super Output Areas (MSOAs) highlighted with significantly higher or lower DfLE than Oxfordshire average



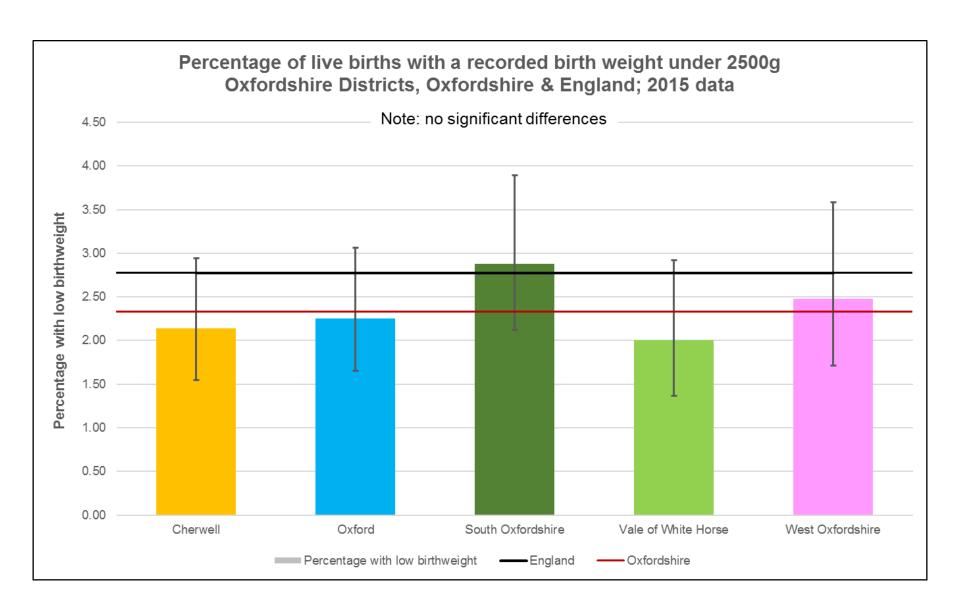


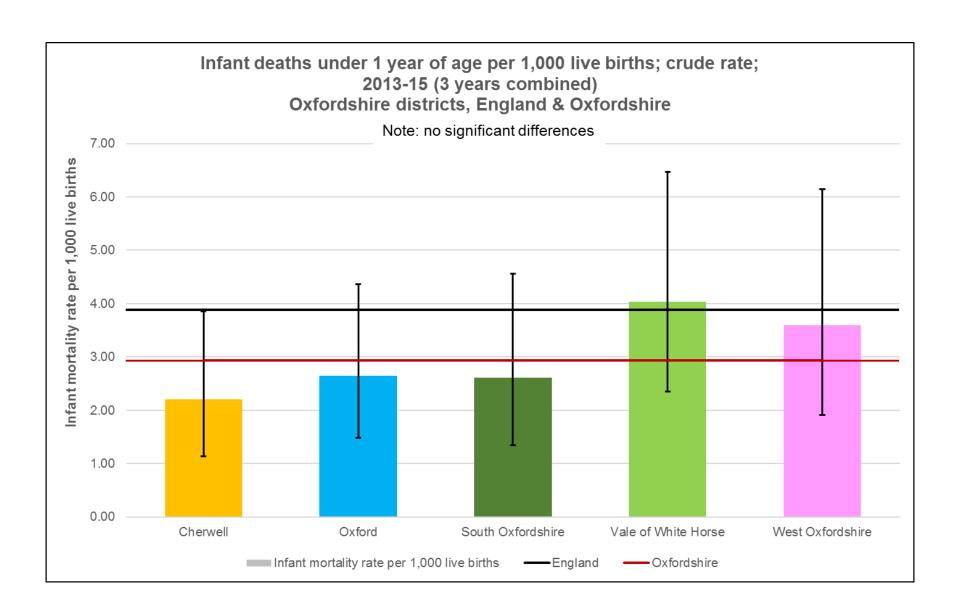
#### Disability-free Expectancy (HLE) in males Middle Super Output Areas (MSOAs) highlighted with significantly higher or lower HLE than Oxfordshire average

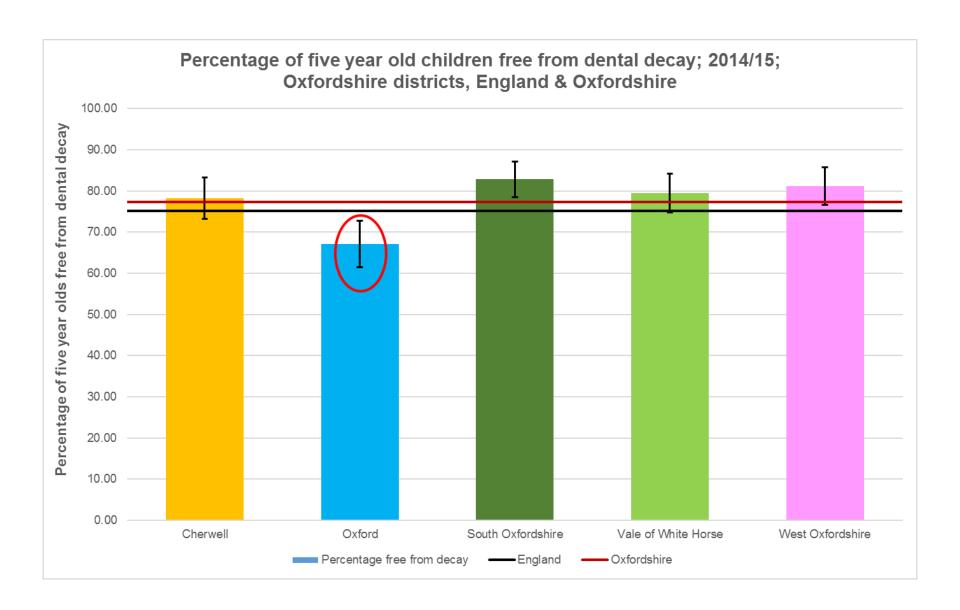


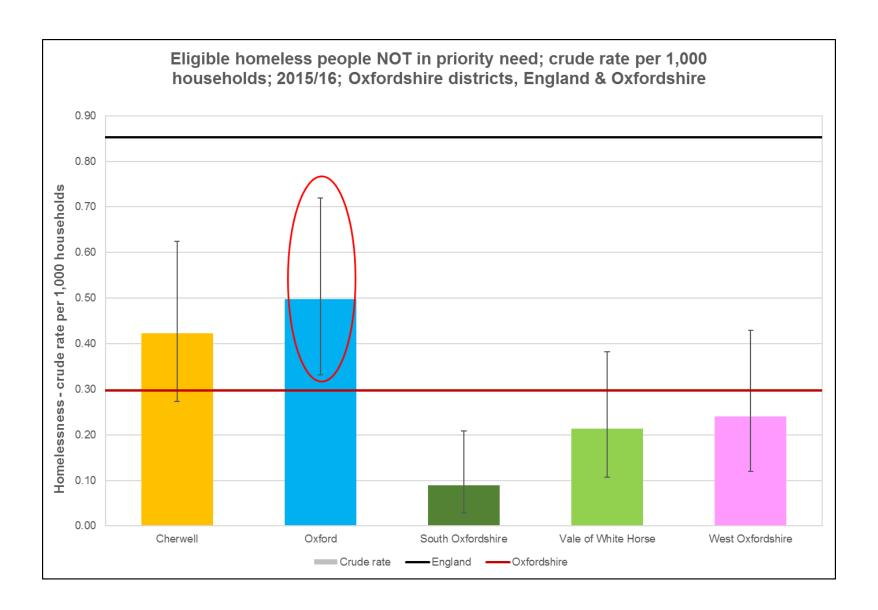
# Inequalities

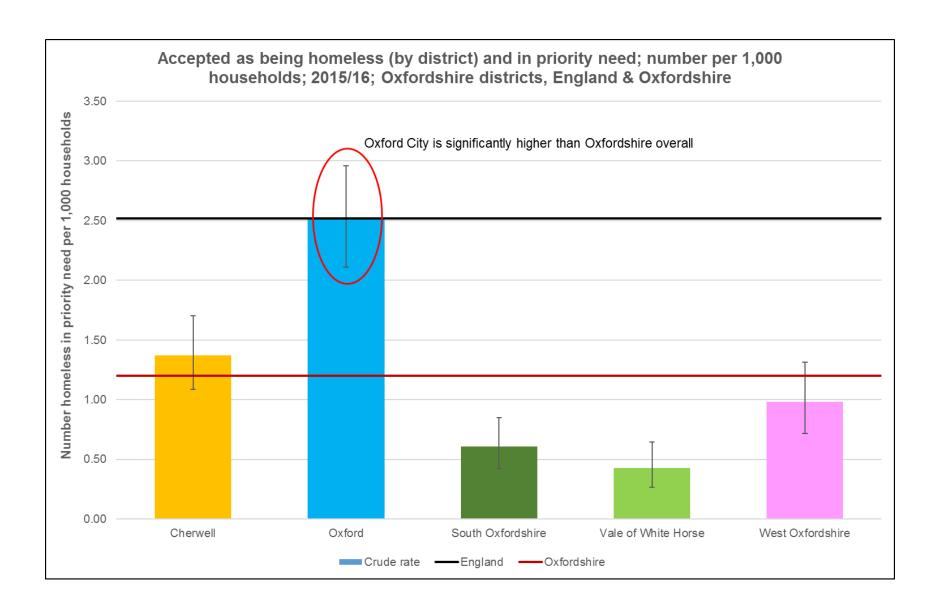
### District level indicators

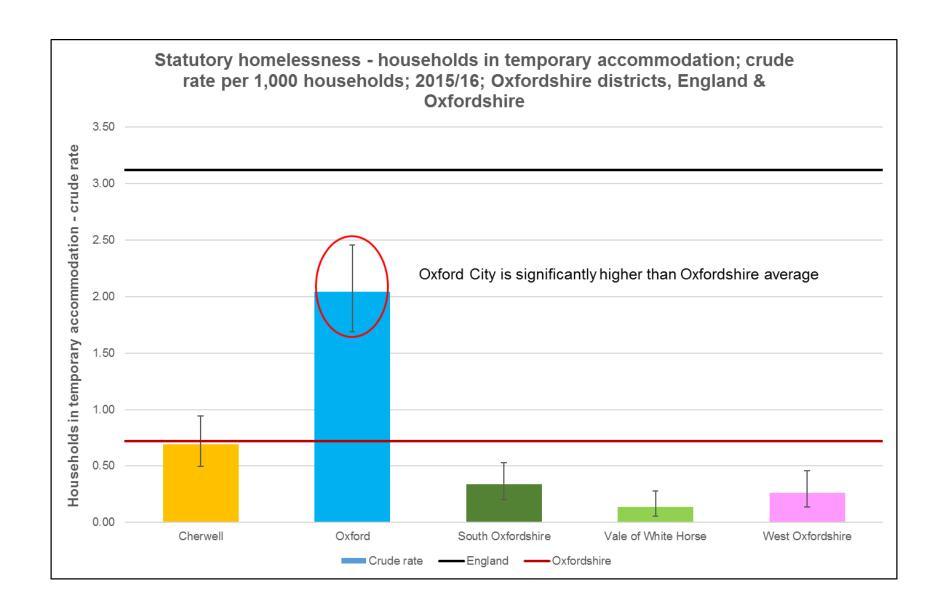


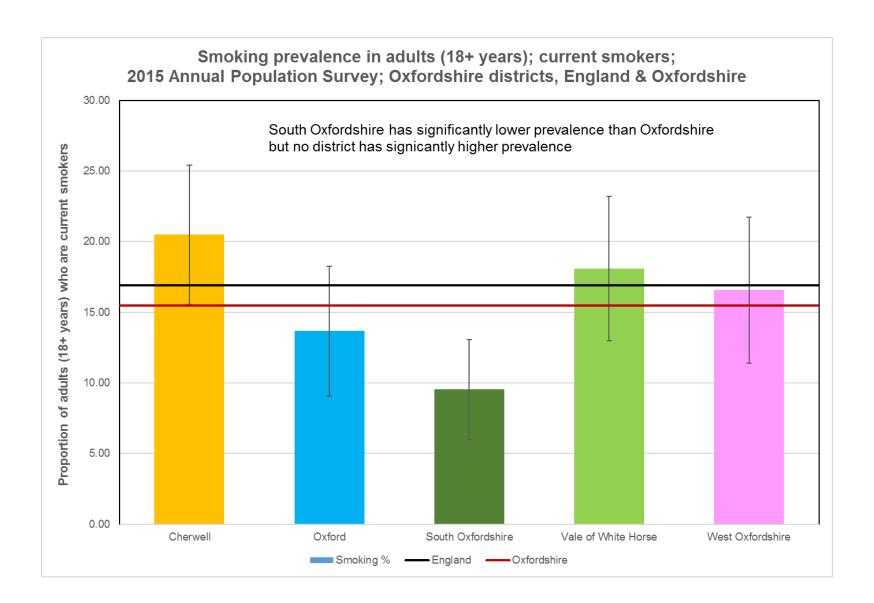


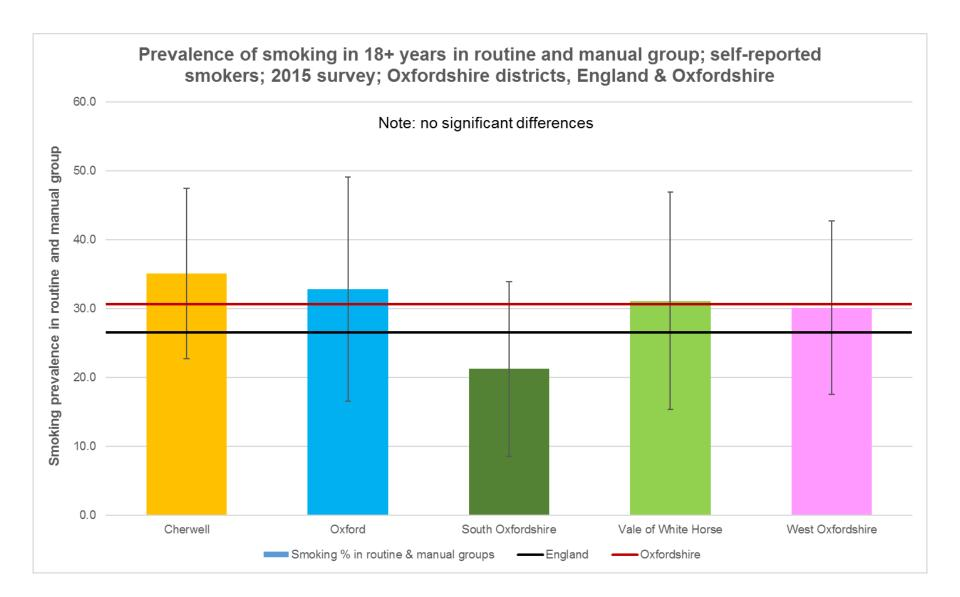


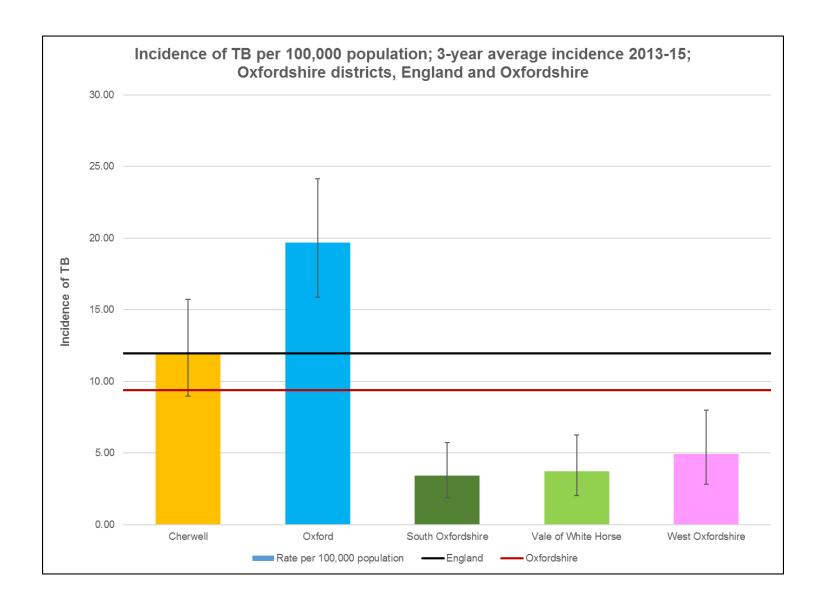


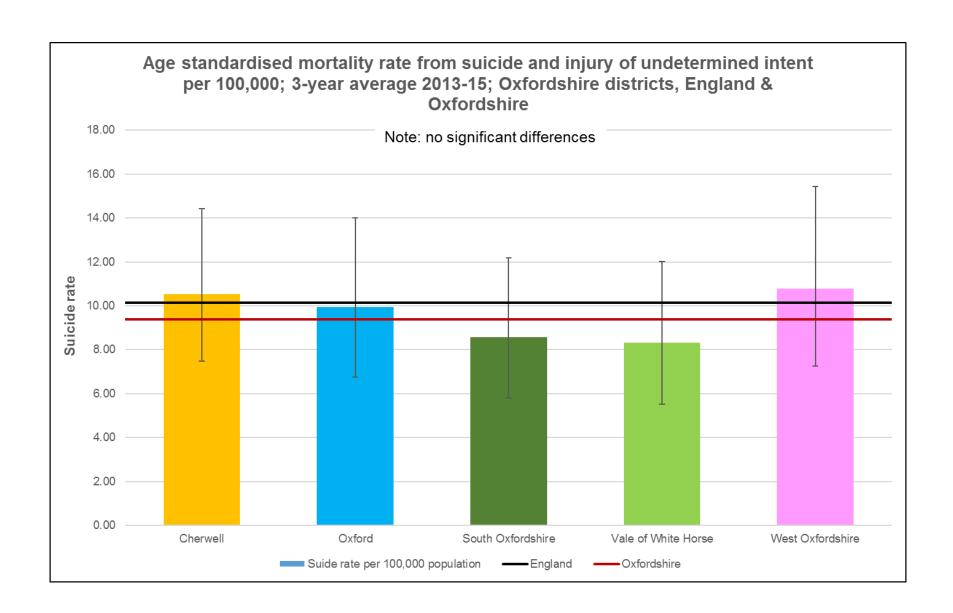












## Inequalities Mental Health Indicators

## Mental Health Indicators

No.	Indicator	Latest data	England	Oxfordshire CCG	Lowest	Highest	Absolute Gap
42	New diagnosis of recorded depression (18+)	2016/17	1.5%	1.8%	0.8%	3.9%	3.1%
43	Depression recorded prevalence (18+)	2016/17	9.1%	9.7%	4.3%	18.2%	13.9%
44	Severe mental illness recorded prevalence (all ages)	2016/17	0.9%	0.8%	0.4%	2.4%	2.0%
147	People with SMI with comprehensive care plan: % of people with SMI	2016/17	79.0%	81.7%	20.0%	100.0%	80.0%
46	Primary care reviews of depression (18+)	2016/17	64.4%	68.8%	29.9%	100.0%	70.1%

Source Mental Health and Wellbeing JSNA (PHE fingertips tool)

Note 1 Lowest and Highest data refer to the highest and lowest among Oxfordshire GP practices

Note 2 Luter Street practice and Deer Park Medical Centre have been omitted when comparing lowest with highest

Note 3 SMI = Severe Mental Illness

		42 New diagnosis of recorded depression (18+)	43 Depression recorded prevalence (18+)	44 Severe mental illness recorded prevalence (all ages)	45 People with SMI with comprehensive care plan: % of people with SMI	46 Primary care reviews of depression (18+)				42 New diagnosis of recorded depression (18+)	43 Depression recorded prevalence (18+)	44 Severe mental illness recorded prevalence (all ages)	45 People with SMI with comprehensive care plan: % of people with SMI	46 Primary care reviews of depression (18+)
	Oxfordshire CCG	1.8%	9.7%		81.7%	68.8%			Oxfordshire CCG	1.8%	9.7%	0.8%	81.7%	68.8%
	L = Sign. Lower than Oxfordshire CCG; H = Sign. I	Higher than	Oxfordshir	e CCG					L = Sign. Lower than Oxfordshire CCG; H = Sign.	hire CCG				
	Significantly lower than Oxfordshire CCG								Significantly lower than Oxfordshire CCG					
	K84003 Islip Surgery		Н	L					K84001 The Hart Surgery	L	L			
*	K84038 Montgomery House Surgery		Н	Н				>	K84008 Chalgrove & Watlington Surgeries	L	L			
East	K84042 Woodstock Surgery	L	L					South East Locality	K84014 Morland House Surgery	L	L			
£	K84045 Gosford Hill Medical Centre	Н	L	L				8	K84015 Nettlebed Surgery		Н			
North	K84052 Bicester Health Centre	Н						st L	K84020 Sonning Common Health Ctr	Н				
	K84082 The Key Medical Practice	Н	Н					Ë	K84035 The Bell Surgery	L	L			
	K84613 Langford Medical Practice	Н	Н					£	K84036 Mill Stream Surgery		Н	L		
	K84024 Windrush Surgery		L					Sol	K84037 Wallingford Medical Practice	Н	Н	Н		
	K84028 West Bar Surgery	L	Н	Н					K84050 The Rycote Practice	L				
hire	K84030 Chipping Norton Health Centre	Н	Н						K84071 Goring & Woodcote Medical Practice		Н			
	K84040 Horsefair Surgery								K84002 Didcot Health Centre Practice	Н	Н			
rds	K84046 Wychwood Surgery	L	L	L					K84019 Newbury Street Practice	L	L	L		
g Ş	K84055 Deddington Health Centre	L	L					>-	K84023 Berinsfield Health Centre	Н	Н			
North Oxfordshire	K84056 Cropredy Surgery		ī					South West Locality	K84027 Malthouse Surgery	Н	Н	Н		
	K84058 Bloxham Surgery	Н	1	1					K84033 Church Street Practice		ï			
	K84059 Hightown Surgery	Н.	Н	_				T S	K84034 Clifton Hampden Surgery	1	L			
	K84062 Woodlands Surgery	- "	Н	Н				×	K84041 Marcham Rd Family Health Centre	_	Н			
	K84065 Sibford Surgery	1	- "	- ''				뒬	K84051 White Horse Medical Practice		Н			
	,	L	ı	Н				Sol		Н	Н			
	K84004 Donnington Medical Partnership	L	Н	П					K84054 The Abingdon Surgery	Н	Н	L		
	K84007 Temple Courley Health Centre		Н .	ш					K84079 Long Furlong Medical Centre			L		
	K84007 Temple Cowley Health Centre	L	L	H					K84624 Oak Tree Health Centre	H	H			
	K84009 Bury Knowle Health Centre	H	Н	Н					K84006 Eynsham Medical Group	L	L			
	K84011 Summertown Health Centre	Н						ie E	K84010 Bampton Surgery	L		L		<b></b>
	K84013 St. Bartholemew's Medical Centre		L	L				ds t∢	K84017 Windrush Medical Practice	L	L			<b></b>
xford City	K84016 19 Beaumont Street Surgery		L	Н				West Oxfordshire Locality	K84047 Burford Surgery	L	L	L		<b></b>
	K84021 Banbury Road Medical Centre	L	L					ĎЗ	K84072 Nuffield Health Centre	Н		Н		<b></b>
	K84025 Botley Medical Centre	L	L					Ves	K84075 Broadshires Health Centre	Н	Н			
	K84026 Jericho Health Centre (Kearley/Chivers)	L	L	Н				>	K84610 The Charlbury Medical Centre	L	L			
	K84031 The Leys Health Centre	Н	Н	Н			L		K84618 Cogges Surgery	L				
ŏ	K84032 Bartlemas Surgery	L	L	Н										
	K84044 Manor Surgery	L	L											
	K84048 Hollow Way Medical Centre		Н	Н										$\neg$
	K84049 27 Beaumont Street		L						ractices that are	eian	ifica	nth		
	K84060 St. Clement's Surgery		L	Н				╛	iactices that are	əıyıı	11160	uuuy		
	K84063 Cowley Road Medical Practice	L	L	Н				14	ower/higher than	Ovf	rde	hiro	CCC	<u> </u>
	K84078 Jericho Health Centre	L	L					7 19	Jwei/iligner man	UXIC	71 US	11116		<b>7</b>
	K84080 28 Beaumont Street	Н	L	Н										49
	K84605 9 King Edward Street		L	L										
	K84617 South Oxford Health Centre		L	Н										

